### 2 H.P. Model 200



JOB: Item No.:





# FOOD WASTE DISPOSER SPECIFICATIONS

#### **CORROSION RESISTANT BODY**

Permanent molded from heat treated aluminum alloy.

#### **TEFLON LIP WATER SEAL**

Protects the motor from damage by water.

#### **TAPERED ROLLER BEARING**

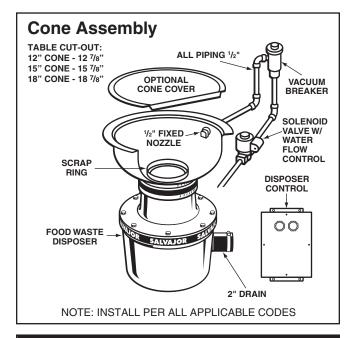
Provides longer motor life, quiet operation and shock absorbing.

#### WATER COOLED MOTOR

Provides maximum efficiency and longer life.

#### **QUIET OPERATION**

Extra thick rubber mounting adaptor and drain outlet isolates sound and eliminates vibration.



FULL LOAD AMPS			
	115 Volts	1 Phase	24 Amps
	208 Volts	1 Phase	12.1 Amps
	230 Volts	1 Phase	12.0 Amps
	208 Volts	3 Phase	6.6 Amps
	230 Volts	3 Phase	6.0 Amps
	460 Volts	3 Phase	3.0 Amps

◆ SPECIFY EXACT OPERATING VOLTAGE ◆

## **Salvajor Model 200**

Food Waste Disposer 2 HP - 1 Phase & 3 Phase

DETAILS AND DIMENSIONS

#### **SPECIFICATIONS:**

**MOUNTING** – Rubber adaptor above grind chamber and rubber drain outlet isolates sound and eliminates vibration. No metal to metal contact.

**EXTERIOR HOUSING** – Permanent molded from heat treated, corrosion resistant aluminum alloy then computer machined to a smooth polished finish. Paint free.

**SHREDDER** –8 inch diameter, machined high strength, wear resistant hardened carbide alloy.

**ROTOR** – 8 inch diameter with 4 cutter bars, machined high strength, wear resistant hardened carbide alloy.

**MOTOR** – 2 HP totally enclosed. Water cooled for efficiency and longer life. Built-in manual reset thermal overload protection. Available in 208 volts or 115/230 volts, 60 cycle, 1 phase and 208-230/460 volts, 60 cycle, 3 phase.

**BEARINGS** – Tapered roller (top) Sealed ball (bottom)

SEAL - Teflon Lip Water Seal.

**WATER REQUIREMENT –** 5 gallons of cold water per minute.

**WASTE OUTLET -** Rubber drain accepts 2" piping.

**DUAL DIRECTION GRINDING** – Designed to operate in either direction. Direction of rotation can be controlled when installed with automatic reversing controls. *Reversing rotation can double cutting teeth life.* 

**LEG SUPPORT (Optional) –** Single leg, adjustable.

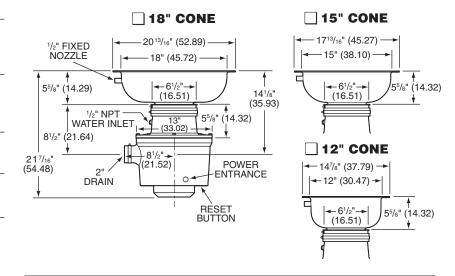
**ASSEMBLIES:** (See Specification Sheet)

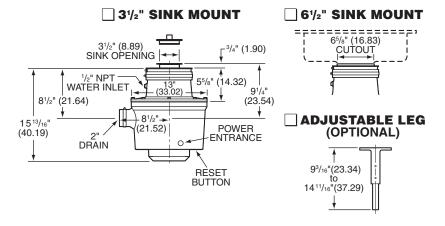
CA - Cone Assembly with 12", 15" or 18" Cone

SA - Sink Assembly with 3½" or 6½" Sink Collar

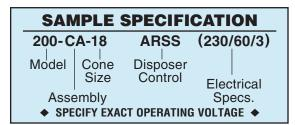
**DISPOSER CONTROLS:** (See Specification Sheet)

MSS: (Non Reversing)
MRSS: (Manual Reversing)
ARSS-2: (Automatic Reversing)
ARSS: (Automatic Reversing)





NOTE: Dimensions in parenthesis are in centimeters (Specifications subject to change without notice) Current specification details may be found online at www.salvajor.com











The Salvajor Company 4530 East 75th Terrace Kansas City, Missouri 64132-2081, USA

1-800-SALVAJOR www.salvajor.com

(816) 363-1030 Email: sales@salvajor.com FAX: 1-800-832-9373 service@salvajor.com

Manufacturers of Commercial Food Waste Disposing Systems since 1944