Project Name: _		_ AIA#:	
Model #:	Location:		

Cilobe



SIS#:

3600N **Premium Heavy-Duty** Manual Slicer

Premium Model: 3600N Manual Slicer







Quantity:



Made in the U.S.A.

Certified by NSF International to go above and beyond standard performance! NSF ANSI 8 2010 Standard

Premium Construction

- 13" PreciseEdge™ hardened steel alloy knife blade with maximum tip-edge-holding ability
- · Exclusive stainless steel construction, with superior corrosion resistance against acids found in fruit, meats and vegetables
- Best of the Best, EZ-Glide™ slice system
- · No-drip base with Marine edge redirects liquids to center of base away from controls and operator
- Precise slice-thickness adjustment, one-piece handle, gear driven and gasket-sealed
- · Carriage angle: 45°, full gravity feed
- 2° angled drip groove on the slicer table directs the flow of liquids to the base
- 12" long chute with 3 lb. stainless steel end weight
- Powerful 1/2 HP, 7 amp continuous use motor
- High-performance gear knife drive
- · Maintenance-free drive system
- · Permanently attached knife ring guard with removable slice deflector

Food Zone Features

- · Large stainless steel radii, open space base design for cleaning and simple dismantling of components
- Base has a Marine edge from 1/2" to 3/4" wide and indented areas with 3/16" deep radiused transition and 3/16" deep internal coved corners. Both are integral to the base's work surface
- · Knife sharpening system is removable and BPA Free (no-bisphenol-A), immersible, and dishmachine-safe for cleaning and sanitizing
- · Moisture proof, easy-to-clean direct contact start/stop touchpad controls
- · Sealed splash zones for added sanitation and protection of electronics

Operator Protection Features

- No voltage release prevents inadvertent reactivation of slicer in the event of power or interlock interruption
- Knife cover interlock prevents slicer from operating without the knife cover in place
- · Permanent knife blade ring guard, removable cover and deflector
- Touch pad start/stop controls and power indicator
- · Ergonomic low-profile design reduces operator fatique
- · Kick-stand for cleaning and sanitizing under slicer

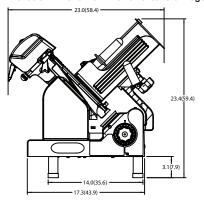
Approved by:	Date:



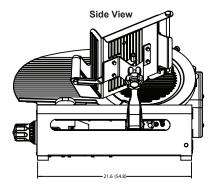
lobe Premium Heavy-Duty Manual Slicer

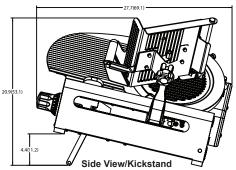
Elevation / Front View 14.0 (35.5)

Elevation / Front View with 3" extension legs

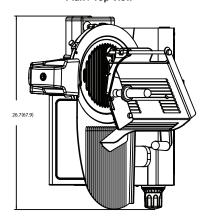


3600N





Plan / Top View



Note: Different chute options will change overall height

Drawings available through KCL. www.kclcad.com

Model	Elevation	Right	Plan	Back	BIM 3D	Revit
3600N						

SPECIF	ICATIONS										
Model	Motor	Volts	Amps	Drive Type	Slicing Volume per Day	Cheese Slicing	Blade Diameter	Max Slice	Produc D (Diameter)	ct Cutting Ca W (Width)	npacity H (Height)
3600N	1/2 HP	115-60-1	7	Gear	All Day	0 Time	13" (33.02 cm)	1-1/4" (3.18 cm)	7.5" (19.50 cm)	11.6" (29.46 cm)	9" (22.86 cm)

Cord & Plug: Attached 7 foot flexible 3-wire cord with molded plug fits a grounded receptacle. NEMA 5-15

WARRANTY:

- **FACTORY INSTALLED OPTIONS:**
- □ *Quick-Clean*™ proprietary non-stick nickel-based coating (knife cover and slice table)
- Dual arm lift lever for easy cleaning
- Correctional package
- ☐ High moisture application package (includes 13" stainless steel knife)
- ☐ 15" long food chute
- □ 13" stainless steel knife

- SLICER ENHANCEMENT ACCESSORIES:
- ☐ Stainless steel low food fence (12" L x 1 %" H)
- ☐ Stainless steel high food fence (12" L x 3" H)
- □ 3" extension legs (set of 4)
- ☐ 7" D x 14" L Stainless steel vegetable hopper
- ☐ Clear plastic slicer cover (Tip: Recommended for preconstruction)
- Additional cleaning brush

- · 15 years on the knife drive gears
- · Two-years parts
- · One-year labor

Warranty valid in North America. Contact factory for warranty in other countries

DIMENSIONS & SHIPPING INFORMATION

Freight Class 77.5

Cartons are reinforced for shipping. The weight and dimensions of this reinforced carton are included below and may vary from shipment to shipment.

Model	Foot Print	Overall Dimensions	Net Weight	Shipping Dimensions	Shipping Weight
3600N	14" D x 21.6" W	26.7" L x 23" W x 20.9" H	112 lbs.	28" L x 25" W x 28" H	132 lbs.
	(35.5 cm x 54.8 cm)	(67.9 cm x 58.5 cm x 53.1 cm)	(50.8 kg)	(71 cm x 63.5 cm x 71 cm)	(60 kg)