COFFEE WARMERS

Model 8720 Double Warmer

- Standard manual switches with easy on/off positions for each warming plate
- Porcelain enameled warmer plates position decanters securely and, with no exposed screw heads, will not scratch or scrape decanters







Model 8851 Single Slim Line Warmer

- · Heavy duty lighted switch makes it easy to see when the warmer is on or off
- Porcelain enameled warmer plate positions decanter securely and, with no exposed screw heads, will not scratch or scrape decanters
- Export model 8851EXC meet CE standards







Model 8852 Double Slim Line Warmer

- Heavy duty lighted switches make it easy to see when each warmer is on or off
- Porcelain enameled warmer plates position decanters securely and, with no exposed screw heads, will not scratch or scrape decanters
- Export model 8852EXC meets CE standards







Model 8841 Single Slim Line Warmer

- Indication light with auto weight on/off powers on when full decanter is placed on warmer and shuts off when decanter is removed
- Porcelain enameled warmer plate positions decanter securely and, with no exposed screw heads, will not scratch or scrape decanter





Model 8842 Double Slim Line Warmer

- Indication light with auto weight on/off powers on when full decanter is placed on warmer and shuts off when decanter is removed
- Porcelain enameled warmer plates position decanters securely and, with no exposed screw heads, will not scratch or scrape decanters





Warmer Accessories

• 8516-150 black plastic 4" legs



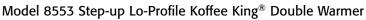






BLOOMFIELD

COFFEE WARMERS

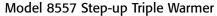


- Matches all Koffee King and 9000 Series Integrity coffee brewers to form a complete self-service station
- · Heavy duty lighted switches make it easy to see when the warmer is on or off
- Porcelain enameled warmer plates position decanters securely and, with no exposed screw heads, will not scratch or scrape decanters
- Export model 8553EXC meets CE standards









- Heavy duty lighted switches make it easy to see when the warmer is on or off
- Porcelain enameled warmer plates position decanters securely and, with no exposed screw heads, will not scratch or scrape decanters







Model 8708 Step-up Integrity® Double Warmer

- Matches all 8700 Series Integrity coffee brewers to form a complete self-service station
- · Heavy duty lighted switches make it easy to see when the warmer is on
- Porcelain enameled warmer plates position decanters securely and, with no exposed screw heads, will not scratch or scrape decanters



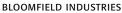




SPECIFICATIONS:

	MODELS	WATTS	VOLTS	DIMENSIONS	POWER SUPPLY CORD
	8720	200	120	7" D x 14' W x 3" H	NEMA 5-15P
	8851	100	120	7 1/2" D x 7 1/2' W x 3" H	NEMA 5-15P
Œ	8851EXC	100	220-240	7 ½" D x 7 ½" W x 3"H	SUPPLIED
	8852	200	120	7 1/2" D x 15 9/16' W x 3" H	NEMA 5-15P
CE	8852EXC	200	220-240	7 ½" D x 15 9/16" W x 3"H	SUPPLIED
	8841	85	120	7 1/2" D x 7 1/2' W x 3" H	NEMA 5-15P
	8842	170	120	7 1/2" D x 15 9/16' W x 3" H	NEMA 5-15P
	8553	200	120	14" D x 7 1/2' W x 5 3/4" H	NEMA 5-15P
CE	3 8553EXC	200	220-240	14" D x 7 ½" W x 5 ¾"H	SUPPLIED
	8557	300	120	21 3/4" D x 7 5/8' W x 9 7/16" H	NEMA 5-15P
	8708	200	120	14 1/2" D x 7 1/2' W x 6 1/2" H	NEMA 5-15P
(E Denotes CE approved models.		Denotes	s export products. See Export Price Boo	See Export Price Book for plug configurations.	

NOTE: Specifications are subject to change without notice and are not intended for installation purposes. See operation and maintenance manual for complete instructions.



2 ERIK CIRCLE, PO BOX 280, VERDI, NV 89439 U.S.A.

(888) 356-5362 • FAX (800) 356-5142 • www.wellsbloomfield.com • Export: (775) 345-0444 • (775) 345-8232 5850 KEATON CRESCENT, MISSISSAUGA, ONTARIO L5R 3K2 CANADA • (905) 507-1700 • FAX (905) 507-1777 • www.bloomcan.com ©2001 BLOOMFIELD INDUSTRIES • PRINTED IN THE U.S.A. • 02/01