

### STAINLESS STEEL

# DISHTABLES CLEAN STRAIGHT

### **NEW** Tile Edge Design





 Item #: \_\_\_\_\_\_ Qty #: \_\_\_\_\_

 Model #: \_\_\_\_\_\_

 Project #: \_\_\_\_\_\_

**Spec-Line:** 14 ga. 304 Series Stainless Steel Top.

16 ga. 304 Stainless Steel Legs Stainless Steel Legs with Welded Cross Bracing & Stainless Steel Bullet Feet.

**UPGRADED!** 16 ga. 304 Series Stainless Steel Top.

**Standard:** 16 ga. 304 Stainless Steel Legs Stainless Steel Legs

with Welded Cross Bracing & Stainless Steel Bullet Feet.

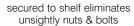
16 Gauge 304

Galvanized Legs

**Super Saver:** 16 ga. 304 Series Stainless Steel Top.

Galvanized Legs with Plastic Bullet Feet.

## Optional Stainless Steel UNDERSHELF Die Cast LEG CLAMP





10-1/2"" EXTRA LARGE Bold Looking Backsplash with 2" return and tile edge



#### **FEATURES:**

Tile edge for ease of installation.

Dishtable system consists of SOIL and CLEAN sections. Table is furnished with 10-1/2" splash with a 2" return.

### **CONSTRUCTION:**

All TIG welded.

Welded areas blended to match adjacent surfaces and to a satin finish. Stainless Steel Gussets welded to a stainless steel support channel.

ACCESSORIES	Model #	Qty
Faucet		
Wall Shelf		
Undershelf		

16 Gauge 304

Stainless Steel Legs

Nominal sizing on all dishtables for ease of installation.

Nominal Size	" <u>L</u> "	SPEC-LINE	STANDARD	SUPER SAVER	Approx. Wt.
2 Ft.	23"	DTC-S30-24L or R	DTC-S70-24L or R	DTC-S60-24L or R	35 lbs.
3 Ft.	35"	DTC-S30-36L or R	DTC-S70-36L or R	DTC-S60-36L or R	45 lbs.
4 Ft.	47"	DTC-S30-48L or R	DTC-S70-48L or R	DTC-S60-48L or R	60 lbs.
5 Ft.	59"	DTC-S30-60L or R	DTC-S70-60L or R	DTC-S60-60L or R	70 lbs.
6 Ft.	71"	DTC-S30-72L or R	DTC-S70-72L or R	DTC-S60-72L or R	85 lbs.
7 Ft.	83"	DTC-S30-84L or R	DTC-S70-84L or R	DTC-S60-84L or R	100 lbs.
8 Ft.	95"	DTC-S30-96L or R	DTC-S70-96L or R	DTC-S60-96L or R	110 lbs.
9 FT.	107"	DTC-S30-108L or R	DTC-S70-108L or R	DTC-S60-108L or R	225 lbs.
10 Ft.	119"	DTC-S30-120L or R	DTC-S70-120L or R	DTC-S60-120L or R	250 lbs.
12 Ft.	143"	DTC-S30-144L or R	DTC-S70-144L or R	DTC-S60-144L or R	260 lbs.



Customer Service Available To Assist You 1-800-645-3166 8:30 am - 8:00 pm E.S.T.

Email Orders To: customer@advancetabco.com. For Smart Fabrication™ Quotes, Email To: smartfab@advancetabco.com or Fax To: 631-586-2933

**NEW YORK GEORGIA** Fax: (631) 242-6900 Fax: (770) 775-5625

**TEXAS** Fax: (972) 932-4795 **NEVADA** Fax: (775) 972-1578

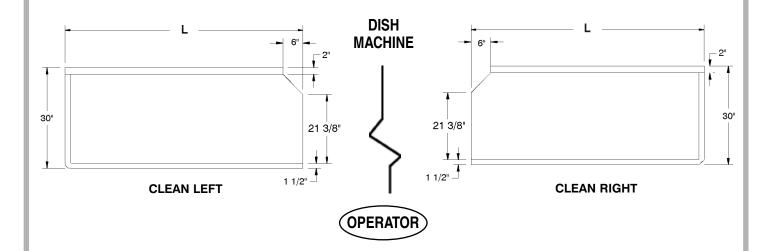
14 Gauge 304

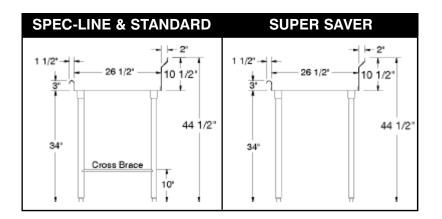
16 Ga. Stainless Steel Legs

TOL ± .500" ALL DIMENSIONS ARE TYPICAL

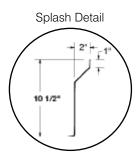
## SEE DISH MACHINE COMPATIBILITY CHART TO ENSURE PROPER FIT

Dish Machine Compatibility Chart can be found on our website at www.advancetabco.com under "Product Support"





CUSTOMIZE YOUR OWN SYSTEM by Ordering Optional Accessories from our PRODUCT & PRICE GUIDE



Description	SPEC-LINE	STANDARD	SUPER SAVER
Material	14 Ga. 304 Series	16 Ga. 304 Series	16 Ga. 304 Series
1 5/8" Dia. Legs	Stainless Steel	Stainless Steel	Galvanized
Gussets	Stainless Steel	Stainless Steel	Stainless Steel
Bullet Feet (1" adj.)	Stainless Steel	Stainless Steel	Plastic
Cross Bracing	Welded	Welded	Optional

