

Profit from the Eagle Advantage®

Specification Sheet

Short Form Specifications

Eagle Hot Food Tables, open base design, model . Top and body are heavy gauge type 430 stainless steel. Heat compartments are one-piece deep-drawn type 304 stainless steel, with all corners fully coved, and insulated on all sides with 1" fiberglass or equal. 3/4"-diameter drain with strainers in each well, and attached to a common copper manifold. Recessed control panel, with individual infinite controls, offer high and low settings. Each compartment—fitted with 120-volt/750-watt, 208-volt/ 713-watt, or 240-volt/950-watt heating element—is secured to underside of each well. 6' cord & plug extends from the bottom right hand side of the unit. Furnished with polyethylene cutting board, stainless steel dish shelf, stainless steel adjustable undershelf, 1%" O.D. 16/304 stainless steel tubular legs, stainless steel gussets, and 1" adjustable bullet feet (stationary units) or 4"-diameters swivel casters (portable units).



Options / Accessories

Overshelves*	Bolted-in undershelf
☐ Tray slide	Food pans/insets
☐ Tray shelf	Dish shelf
□ Rolltop cover	AutoFill® water fill system

EAGLE GROUP

100 Industrial Boulevard, Clayton, DE 19938-8903 USA
Phone: 302-653-3000 • 800-441-8440 • Fax: 302-653-2065
www.eaglegrp.com
www.eaglegrpnews.com
www.eaglemhc.com

Item No.:	
Project No.:	
S.I.S. No.:	

Sealed Well Hot Food Tables

MODELS:

□ SHT2-240* □ SHT4-240* □ SPHT2-240* □ SI □ SHT3-120 □ SHT5-208* □ SPHT3-120 □ SI □ SHT3-208* □ SHT5-240* □ SPHT3-208* □ SI	PHT4-208° PHT4-240° PHT5-208° PHT5-240°
□ SHT3-240* □ SPHT3-240*	

Construction

- Table body and top are constructed of highly polished 20 gauge 430 series stainless steel.
- An adjustable heavy gauge type 430 stainless steel undershelf with gussets, stainless steel 8" (203mm)-wide dish shelf, and a removable 7%" (197mm)-wide poly cutting board are provided.
- Legs are 1%" (41mm) diameter, type 304 stainless steel with stainless steel gussets.
- Stationary units feature non-marking stainless steel adjustable bullet feet, which adjust unit height from 34½" to 35½".
- Portable units include 4"-diameter NSF-approved ball-bearing swivel casters (two with brake), and push bar attached to end panel at operator's right. 34" height.

Controls

- Individual infinite controls offer high and low selections along with eight other temperature settings.
- Indicator light remains on continuously while control is in "ON" position.

Heat compartments

- One-piece deep-drawn 304 stainless steel with all corners fully coved.
- A ¾" (19mm) diameter drain with strainers is located in each well and attached to a common copper manifold for ease of draining or filling wells.

Heating element

 A 120-volt/750-watt, 208-volt/713-watt, or 240-volt/ 950-watt tubular heating element is secured to the underside of each well.

Electrical

• 6' (1829mm) cord with plug extends from the bottom of the righthand control side as standard equipment.

Certifications / Approvals





For custom configuration or fabrication needs, contact our **SpecFAB® Division**. Phone: 302-653-3000 • Fax: 302-653-2065 • e-mail: quotes@eaglegrp.com

EG30.19 Rev. 10/22

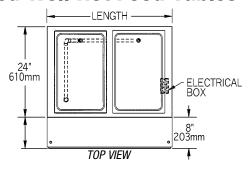
^{*}See Catalog Sheet #EG30.18 for more information on Flex-Master® overshelves

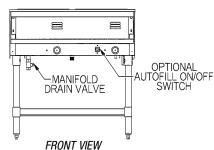
^{*} Available in three-phase. See chart on back page.

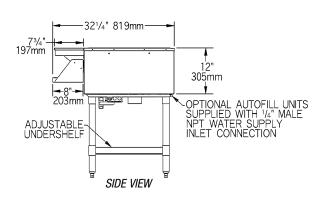


Item No.:	
Project No.:	
S.I.S. No.:	

Sealed Well Hot Food Tables







					SINGLE-PHAS								THREE-PHASE *							
STATIONARY UNITS					PORTABLE UNITS			STATIONARY UNITS			PORTABLE UNITS									
# of top	wei	ght				NEMA	len	gth		leng	length			NEMA length				length		
openings	lbs.	kg	volts	watts	amps	plug	in.	mm	model #	in.	mm	model #	amps	plug	in.	mm	model #	in.	mm	model #
2	101	45.8	120V	1500W	12.5A	5-15P	33″	838	SHT2-120	35½"	838	SPHT2-120	-	-			n/a			n/a
2	101	45.8	208V	1428W	6.9A	6-15P	33"	838	SHT2-208	35½"	838	SPHT2-208	6.0A	15-20P	33"	838	SHT2-208-3	35½"	838	SPHT2-208-3
2	101	45.8	240V	1900W	7.9A	6-15P	33″	838	SHT2-240	35½″	838	SPHT2-240	6.9A	15-20P	33″	838	SHT2-240-3	35½″	838	SPHT2-240-3
3	155	70.3	120V	2250W	18.8A	5-30P	48"	1219	SHT3-120	50½"	1283	SPHT3-120	-	-			n/a			n/a
3	155	70.3	208V	2142W	10.3A	6-15P	48″	1219	SHT3-208	50½"	1283	SPHT3-208	6.0A	15-20P	48"	1219	SHT3-208-3	50½″	1283	SPHT3-208-3
3	155	70.3	240V	2850W	11.9A	6-15P	48″	1219	SHT3-240	50½"	1283	SPHT3-240	6.9A	15-20P	48″	1219	SHT3-240-3	50½″	1283	SPHT3-240-3
4	227	103.0	120V	3000W	25.0A	5-50P	63½"	1613	SHT4-120	66″	1676	SPHT4-120	-	-			n/a			n/a
4	227	103.0	208V	2856W	13.7A	6-20P	63½"	1613	SHT4-208	66″	1676	SPHT4-208	9.1A	15-20P	63½"	1613	SHT4-208-3	66″	1676	SPHT4-208-3
4	227	103.0	240V	3800W	15.8A	6-20P	63½"	1613	SHT4-240	66″	1676	SPHT4-240	10.5A	15-20P	63½"	1613	SHT4-240-3	66″	1676	SPHT4-240-3
5*	285	129.3	208V	3570W	17.2A	6-30P	79″	2007	SHT5-208	81½″	2070	SPHT5-208	11.9A	15-20P	79″	2007	SHT5-208-3	81½″	2070	SPHT5-208-3
5*	285	129.3	240V	4750W	19.8A	6-30P	79″	2007	SHT5-240	81½″	2070	SPHT5-240	13.7A	15-20P	79″	2007	SHT5-240-3	81½″	2070	SPHT5-240-3

^{*} Single-Phase 5-well units, and all Three-Phase units, available in 208V and 240V only.

Receptacle configurations required

See above chart for applicable NEMA plug.

			- 3			
			05			
15A 120V	15A 240V	20A 240V	30A 120V	30A 240V	50A 120V	20A 3Ø 240V
furnished with NEMA 5-15 plug	furnished with NEMA 6-15 plug	furnished with NEMA 6-20 plug	furnished with NEMA 5-30 plug	furnished with NEMA 6-30 plug	furnished with NEMA 5-50 plug	furnished with NEMA 15-20 plug

FLEX-MASTER® Overshelf Kits

Both kits include two 16/304 overshelves and four 30" (762mm) posts. Add suffix specified to order kit (ex: SHT3-120-FMU), or design your own using standard components from EG30.18. bhs I

description	suffix
10" (254mm) overshelves	-FM
15" (381mm) overshelves, plus one ladle rack	-FMU

EAGLE GROUP

100 Industrial Boulevard, Clayton, DE 19938-8903 USA Phone: 302-653-3000 or 800-441-8440 • Fax: 302-653-2065 www.eaglegrp.com • www.eaglegrpnews.com • www.eaglemhc.com

Printed in U.S.A. ©2022 by Eagle Group

Rev. 10/22