

1 COMPARTMENT HEAVY DUTY SINKS

FEATURES & CONSTRUCTION:

MATERIAL:

• Top is fabricated with 1-1/2" rounded edge on working sides and 10-1/2" high backsplash

 All exposed welded areas smooth polished to brush finish sanitary #4.

• Welded stainless steel leg socket for removable legs.

Top & Bowls: 16 Ga. stainless steel - 304
Leg set: 15/8" galvanized steel tubing, Stainless steel leg socket, 1" adjustable plastic bullet feet.



MODEL#	UNIT SIZE			BOWL SIZE			DRAIN BOARD		Shipping
	L	D	Η	Α	В	U	LEFT	RIGHT	Weight
HD1C-18X18-0	22"	26"	45"	18"	18"	11"	0	0	41 lbs.

NSF Certified





MODEL#	UNIT SIZE			BOWL SIZE			DRAIN BOARD		SHIPPING
	L	D	Н	Α	В	С	LEFT	RIGHT	WEIGHT
HD1C-18X18-L-18	22"	26"	45"	18"	18"	11"	18	0	50 lbs.
HD1C-18X18-R-18	22"	26"	45"	18"	18"	11"	0	18	50 lbs.

45° Slanted Backsplash Reinforced With <u>Hemmed Edge</u>

Rolled Rim Edge Front and Two Sides

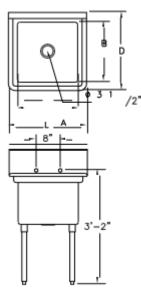


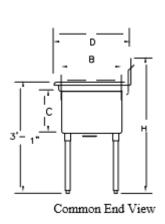
MODEL#	UNIT SIZE			BOWL SIZE			DRAIN BOARD		SHIPPING
	L	D	Н	Α	В	C	LEFT	RIGHT	WEIGHT
HD1C-18X18-2-18	22"	26"	45"	18"	18"	11"	18	18	58 lbs.

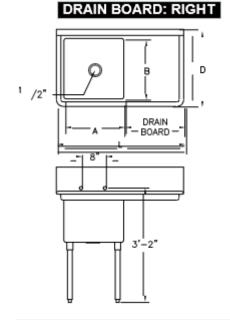


1 COMPARTMENT SINKS

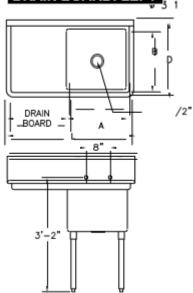
NO DRAIN BOARD



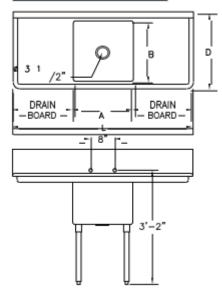




DRAIN BOARD: LEFT,



DRAIN BOARD: L & R



FALCON EQUIPMENT www.falconequipment.com 888.987.7894