

# "GS6-" Equipment Stands

w/ 16 Gauge Stainless Steel Work Top w/ Stainless Steel Base



### **FEATURES**:

- 16 Gauge Stainless Steel Top
- Type 300 stainless steel with # 3 polish, satin finish
- \* 1-1/2" turned up Back and Both Ends, w/ 7/8" radius front edge
- \* Top is reinforced by a full frame fabricated of 1-1/2" square O.D. tube 16 gauge pre-galvanized steel.
- \* Stainless Steel Base and Bracing and or Shelf
- \* Bracing or Shelve adjustable to desired height
- \* Adjustable bullet feet
- \* Shipped knocked-down, easy to assemble
- \* All models are approved by the National Sanitation Foundation and



#### 16 GAUGE TOP w/ STAINLESS STEEL BASE

Without Lower Shelf								
24"WIDE	Qty	30"WIDE	Qty	Qty 36"WIDE				
GS6-2436SBK		GS6-3036SBK		-				
GS6-2448SBK		GS6-3048SBK		GS6-3648SBK				
GS6-2460SBK		GS6-3060SBK		GS6-3660SBK				
GS6-2472SBK		GS6-3072SBK		GS6-3672SBK				
With Lower Shelf								
GS6-2436SSK		GS6-3036SSK		-				
GS6-2448SSK		GS6-3048SSK		GS6-3648SSK				
GS6-2460SSK		GS6-3060SSK		GS6-3660SSK				
GS6-2472SSK		GS6-3072SSK		GS6-3672SSK				



## CONSTRUCTION:

Top: Stainless Steel Tops are TIG welded, Exposed welds are

polished to match adjacent surface. Stainless Steel frame is MIG welded

#### **MATERIAL:**

Bracing:

Base:

Top: 16 gauge Stainless Steel

Type 300 stainless steel with # 4 polish, satin finish 1 1/4" Round O.D. 18 gauge tubular stainless steel

Shelf: 18 gauge Stainless Steel Steel

Legs: 1 5/8" Round O.D., 16 gauge tubular galvanized steel

Gussets: Stainless Steel

Feet: 1" adjustable galvanized bullet feet

OPTIONAL ACCESSORIES

	MODEL#	Qty
MAPLE CUTTING BOARDS		
WELDED SET-UP		

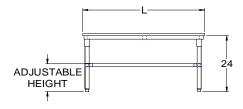
#### John Boos & Co

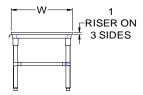
315 South First Street - Effingham, IL 62401 Phone: 217-347-7701 - Fax: 217-347-7705

Email: sales@johnboos.com - Web-site: www. johnboos.com

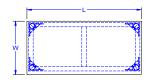
#### **DETAILED SPECIFICATIONS**

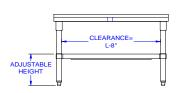


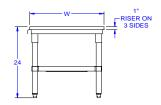




R7/8







All units ship unassembled for reduced shipping cost.

All dimensions are typical.

Tolerance +/- .500".

#### 16 GAUGE TOP & BRACING

Without Lower Shelf									
L	24" WIDE	WT.	30" WIDE	WT.	36" WIDE	WT.			
36	GS6-2436SBK	65	GS6-3036SBK	69	-	-			
48	GS6-2448SBK	80	GS6-3048SBK	90	GS6-3648SBK	100			
60	GS6-2460SBK	95	GS6-3060SBK	111	GS6-3660SBK	127			
72	GS6-2472SBK	111	GS6-3072SBK	132	GS6-3672SBK	154			
With Lower Shelf									
36	GS6-2436SSK	75	GS6-3036SSK	75	-	-			
48	GS6-2448SSK	90	GS6-3048SSK	100	GS6-3648SSK	110			
60	GS6-2460SSK	115	GS6-3060SSK	131	GS6-3660SSK	147			
72	GS6-2472SSK	141	GS6-3072SSK	162	GS6-3672SSK	184			

#### John Boos & Co

315 South First - Effingham, IL 62401 Phone: 217-347-7701 - Fax: 217-347-7705 Email: sales@johnboos.com - Web-site: www.johnboos.com



1" RISER ON BACK and BOTH ENDS

∠ADJUSTABLE HEIGHT BRACING

November 2010

John Boos is constantly engaged in a program of improving products and therefore reserves the right to change specification without prior notice