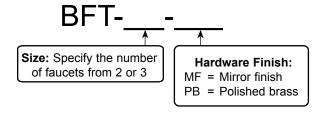




Project:		AIA#
Item #:	Qty:	SIS#
Model #:		0.0

# Black Forest Towers



## Standard Features

- 1/4" stainless steel shanks with 3/16" restriction lines
- · All stainless steel mirror finish faucets
- Available in mirror finish or polished brass\* (\*NOTE: Polished brass towers provided with mirror finish drain pan and polished brass perforated insert)
- Surface-mount, stainless steel drain pan with removable, perforated insert

## Specifications

#### Materials

- Miscellaneous ceramic, stainless steel, and brass parts in dispensing tower
- 20 gauge stainless steel parts include drain pan and perforated inserts

#### Shank Sizes

• 1/4" I.D. with 3/16" fitting

#### **Drains**

• 1/2" tailpiece on drain pan

#### Rinser Faucet (optional)

- · Accepts 3/8" cold water lead
- · 30 psi water pressure regulator included
- 1.2 gallons per minute

## Configurable Options

- · 2 or 3 faucets
- Mirror or polished brass finish
- Air cooled for direct-draw system or glycol cooled for recirculating system
- Numerous ceramic color finishes; consult factory for details
- Rinser faucet extension to the left or right of the drain pan; specify RFE option

## Optional Rinser Faucet

#### **Installation Notes**

 Important: Unit must be installed in conformance with applicable federal, state, and local plumbing codes, including adequate backflow when required.

Rinser Faucet Assembly

 Must install backflow prevention device conforming to ANSI/ASSE 1022 or ANSI/ASSE 1024 to meet plumbing code (not included).

- Install in-line water regulator (included).
- A separate shut-off valve is recommended (not included).
- Rinser faucets are not intended for use with towers mounted to a refrigerator due to risk of water line freeze up.





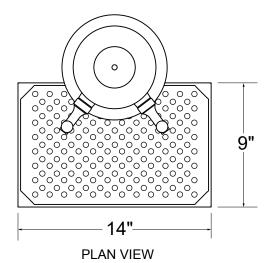
Optional Rinser Faucet Extension

**Glastender, Inc.** • 5400 N Michigan Rd • Saginaw, MI • 48604-9780 989.752.4275 • 800.748.0423 • Fax 989.752.4444 www.qlastender.com

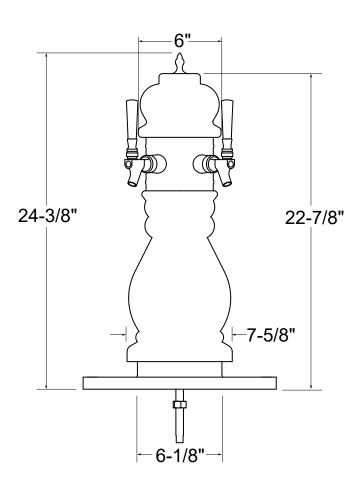
Specifications subject to change without notice. For current specifications please visit our website.

Approval/Notes:

## **Drawings**



**BFT-2-MF SHOWN** 



FRONT ELEVATION

14"-13-7/8" 7/8" 3-7/8" 5-5/8"→

SIDE ELEVATION