

www.glastender.com



C1SB24 with compressor left, stainless steel door. and stainless top



Énergétique Vérifié

Intertek Intertek

4004503 Conforms to NSF/ANSI STD 7 and UL STD 471 Certified to CSA STD C22.2 No. 120 Listed to NSF Standard 7 for open food as a storage refrigerator

Standard Features

- Self-contained
- Stainless steel interior
- Locking door(s)
- LED interior lighting
- Heated mullion to minimize condensation

Project:		AIA#
Item #:	Qty:	SIS#
Model #:	-	010//

Coolers, One Zone, Side Serviced, Bar Profile

C1SB

C1SB20, C1SB24, C1SB28, C1SB36, C1SB44, C1SB48

Shelving (specify per door

· Three adjustable, coated-wire

Pull-out wine shelves (C1SB20

horizontal storage combination

six if not next to compressor

and C1SB36 excluded):

» five horizontal storage or

» one upright and three

» two upright storage

Left and Right Side Finish:

• Warm white (3,500k)

• Amber (2,700k)

· Blue

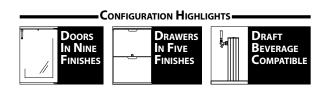
compartment)

No finished top

· Black vinyl-clad Stainless steel

· Stainless top

Top Style:



section):

shelves

Keg Rack

Configurable Options

Temperature:

- Beer/Food 34°F to 40°F
- White wine 50°F to 55°F
- Red wine 60°F to 65°F
- **Refrigeration Compartment**

Location:

· Left or Right

Refrigeration Compartment Cover Finish:

- · Black vinyl-clad
- Stainless steel
- Jeweled stainless
- Door Style & Finish (specify

per door section):

- Black vinvl-clad
- Stainless steel
- Jeweled stainless
- Laminated
- Unlaminated
- · Glass, black vinyl-clad
- Glass, stainless steel
- Glass, ieweled stainless
- · Glass. laminated
- Drawer Style & Finish:
 - Black vinvl-clad
 - Stainless steel

- with a stainless pull tab handle)
- Signature (drawers)
- excluded)
- Pull-tab
- Tube
- See page 4 for direct draw draft beverage towers and accessories

Glastender, Inc. • 5400 N Michigan Rd • Saginaw, MI • 48604-9780 989.752.4275 • 800.748.0423 • Fax 989.752.4444 www.glastender.com	Approval/Notes:
Specifications subject to change without notice. For current specifications please visit our website.	

- **Back Finish:** · Galvanized steel Stainless steel LED Lighting Style:
- Bright white (7,000k)

- · Jeweled stainless
- Laminated
- Unlaminated

Door Hinge Location (specify

- for each door):
- Left or Right

Door Handle: (drawers come

Coolers - One Zone, Side Serviced, Bar Profile

Specifications

		C1SB20	C1SB24	C1SB28	C1SB36	C1SB44	C1SB48
suc	Length	20"	24"	28"	36"	44"	48"
Dimensions	Number of Sections	1	1	1	2	2	2
Din	Door Opening	12"	17.5"	20"	12"	16"	18"
-	Electrical Supply	120V, 1 phase, 60 Hz, dedicated 15A circuit required					
Electrical	Full Load Amps	2.75					
Ele	Plug Type	8 foot NEMA 5-15P grounded cord and plug which exits the back of refrigerati compartment*			efrigeration		
ition	Refrigerant	R290 - 105 grams, 3.7 oz., 0.23 pounds					
Refrigeration	Compressor	Reciprocating, 1/8HP, 1,000 BTUH, 0.08 Tons					
Refi	Heat Rejection	tion 1126 BTU/hr					
Operating Range 34°F (1°C) to 65°F (18°C)							
Plumbing		Automatic condensate evaporator. No drain connection required †			ed †		
Weight Bearing Capacity Countertops and other accessories should not exceed 500 pounds per door							

Materials

Stainless steel parts include: exterior sub-top, interior, front of cabinet, hinges, hinge and lock brackets, and optional legs



- Black vinyl-clad steel parts include: standard sides, doors and compressor cover
- Galvanized steel parts include: back and bottom
- · Zinc plated CR steel parts include: leg sockets

† Building conditions outside the guidelines of ASHRAE 55 and ASHRE 62.1 may need to be plumbed to a drain.

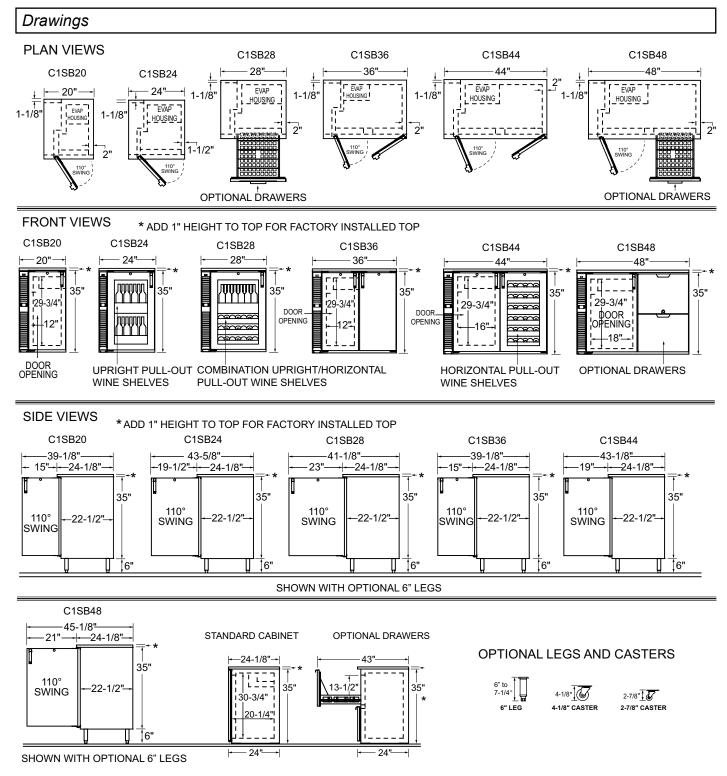
Capacities

		C1SB20	C1SB24	C1SB28	C1SB36	C1SB44	C1SB48
	12 oz. bottles, cases	3.3	5.8	6.6	8.9	12	13.2
	750ml wine bottles	52	74	87	111	150	177
	1/2 barrel kegs	N/A	1	1	N/A	N/A	2
	1/6 barrel kegs	2	3	4	5	7	8
	Ca	pacity values b	elow are per do	or/drawer section	on (750ml wine	bottles)	
L	Drawers	33	54	65	33	43	54
Next to compressor	Upright pull-out	N/A	52	65	N/A	46	56
	Horizontal pull-out	N/A	30	40	N/A	30	35
	Combination pull-out	N/A	40	50	N/A	36	43
	Drawers	N/A	N/A	N/A	42	56	70
Not next to compressor	Upright pull-out	N/A	N/A	N/A	N/A	56	68
	Horizontal pull-out	N/A	N/A	N/A	N/A	36	42
	Combination pull-out	N/A	N/A	N/A	N/A	46	55



5400 N Michigan Rd • Saginaw, MI • 48604-9780 989.752.4275 • 800.748.0423 • Fax 989.752.4444 www.glastender.com

Coolers - One Zone, Side Serviced, Bar Profile





5400 N Michigan Rd • Saginaw, MI • 48604-9780 989.752.4275 • 800.748.0423 • Fax 989.752.4444 www.glastender.com

Direct Draw Draft Beverage Towers and Accessories



Configuring Bar Profile Coolers for Draft Beverage Dispensing

All Glastender bar profile coolers can be configured for draft beverage dispensing. Please note that a minimum 17" wide door opening is required for full size (i.e., 16" diameter) 1/2 barrel kegs. Refer to the capacity statements in the Product Directory or Specification Sheet for the sizes and quantities of kegs each unit will hold.

Direct Draw Draft Beverage Towers

Wor

Glastender Beverage Towers include the stainless steel faucets and shanks necessary to dispense keg beer, wine, soda, coffee, or cocktails. See individual price pages for complete information.

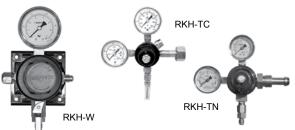
Tee Tower shown See individual tower spec sheets for complete information Look for the Draft Beer Compatible logo Compatible

HIGH PRESSURE REGULATOR KITS

High pressure regulators reduce the gas pressure from the primary source. A tank mount regulator attaches directly to a gas cylinder, while a wall mount regulator splices into gas tubing when the gas supply is used for more than one system. RKH-TN regulator kits are used If pre-blended CO_2 and nitrogen or pure nitrogen cylinders are being used. All high pressure regulator kits include 50 feet of braided nylon gas tubing.

MODEL DESCRIPTION

MODLL	DESCRIPTION	1001
RKH-W	Wall mount, CO ₂ or Nitrogen, single gauge	15#
RKH-TC	Tank mount, CO ₂ , double gauge	15#
RKH-TN	Tank mount, Nitrogen, double gauge	15#



ADDITIONAL ACCESSORIES

-		
MODEL	DESCRIPTION	<u>Wgt</u>
03004240	1/2" ID black drain line, per foot	N/A
05000400	5/16" ID red vinyl air line, per foot	N/A
05000386	1/4" ID nylon braided gas tubing, per foot	N/A
	D system keg coupler w/ss probe	2#
05001026	D system keg coupler, low profile	2#
05003763	S system keg coupler w/ss probe, for select imports	2#
05002019	U System Keg Coupler, stainless probe, for Guinness & Harp	2#
05000368	Lock for beer faucet	2#
05000636	5# CO ₂ tank (unfilled)	15#
LCK	Line cleaning kit	3#
06007084	Drain bottle	2#



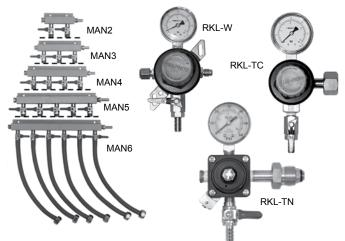


5400 N Michigan Rd • Saginaw, MI • 48604-9780 989.752.4275 • 800.748.0423 • Fax 989.752.4444 www.glastender.com

LOW PRESSURE REGULATOR KITS

Low pressure regulator kits connect to the gas tubing exiting a high pressure regulator. If a 5 pound gas cylinder will be kept inside the cooler, a single gauge tank mounted RKL-TC or -TN will be required depending on the gas being used. All low pressure regulator kits include 6 feet of red gas tubing. For installations requiring more than one keg on tap, also order the appropriate size manifold kit. All manifold kits include 6 feet of red gas tubing per product, and the clamps required for connecting to keg couplers (sold separately).

MODEL	DESCRIPTION	<u>Wgт</u>
RKL-W	Wall mount, CO ₂ or Nitrogen, single gauge	7#
RKL-TC	Tank mount, CO ₂ , single gauge	7#
RKL-TN	Tank mount, Nitrogen, single gauge	7#
MAN2	Two product manifold kit	2#
MAN3	Three product manifold kit	3#
MAN4	Four product manifold kit	4#
MAN5	Five product manifold kit	5#
MAN6	Six product manifold kit	6#



Tower Cooling Kits

Direct draw beverage towers are chilled by air from inside the host cooler. This is especially important for draft beer, as warm faucets cause the beer to foam.

Tower Cooling Kits			
Model	DESCRIPTION	<u> Wgт</u>	
TCK12-1	For 1 & 2-door coolers w/ one tower column	3#	
TCK12-2	For 1 & 2-door coolers w/ two tower columns	6#	
TCK34-1	For 3 & 4-door coolers w/ one tower column	8#	
TCK34-2	For 3 & 4-door coolers w/ two tower columns	11#	
TCKR-1	For remote coolers w/ one tower column	3#	
TCKR-2	For remote coolers w/ two tower columns	6#	