



with optional pull-out wine shelves



Intertek
EP 5016978
Pergy Performan

Energy Performance Verified / Rendement Énergétique Vérifié





Intertek

Intertek

4004503
Conforms to NSF/ANSI STD 7
and UL 60335-2-89
Certified to CSA 60335-2-89
Listed to NSF Standard 7
for open food as a storage refrigerator

Project:	Project:	
Item #: _	Qty:	SIS#
Model #:		0.0

Coolers, Two Zone, Top Serviced, High Profile, Half Doors

C2TH24H

Standard Features

- · Self-contained
- · Half height locking door
- · LED interior lighting
- · Heated mullion to minimize condensation

Configurable Options

Temperature:

- Beer/White wine -34°F to 40°F / 50°F to 55°F
- Beer/Red wine -34°F to 40°F / 60°F to 65°F
- White/Red wine -50°F to 55°F / 60°F to 65°F

Refrigeration Compartment Cover Finish:

- Black vinyl-clad
- Stainless steel

Door Style & Finish (specify per door section):

- Black vinvl-clad
- Stainless steel
- Jeweled stainless
- Laminated
- Unlaminated
- · Glass, black vinyl-clad
- Glass, stainless steel
- · Glass, jeweled stainless
- Glass, laminated

Door Hinge Location:

Left or Right

Door Handle:

Tube

Shelving (specify per door section):

- Three adjustable, coatedwire shelves
- Five horizontal storage pull-out wine shelves (six in lower compartment)

Left and Right Side Finish:

- · Black vinyl-clad
- · Stainless steel

Back Finish:

- · Galvanized steel
- Stainless steel

LED Lighting Style:

- Bright white (7,000k)
- Warm white (3,500k)
- Amber (2,700k)
- Blue

Glastender, Inc. • 5400 N Michigan Rd • Saginaw, MI • 48604-9780
989.752.4275 • 800.748.0423 • Fax 989.752.4444
www.glastender.com

Specifications subject to change without notice. For current specifications please visit our website.

Approval/Notes:		

Coolers - Two Zone, Top Serviced, High Profile, Half Door

Specifications

		C2TH24H	
suc	Length	24"	
Dimensions	Number of Sections	2	
Din	Door Opening	20"	
		120V, 1 phase, 60 Hz, Dedicated 15A circuit required	
Electrical	Full Load Amps	3.5	
Ele	Plug Type	8 foot NEMA 5-15P grounded cord and plug which exits the top the refrigeration compartment*	
tion	Refrigerant	R290 - 110 grams, 3.88 oz., 0.24 pounds	
Refrigeration	Compressor	Reciprocating, 1/6 HP, 1300 BTUH, 0.11 Tons	
Refi	Heat Rejection	1430 BTU/hr	
Operating Range		34°F (1°C) to 65°F (18°C)	
Plumbing		Automatic condensate evaporator; no drain connection required †	
Weight Bearing Capacity		apacity N/A	

Materials

- · Stainless steel parts include: top, interior, front of cabinet, hinges, hinge and lock brackets, and optional legs
- · Black vinyl-clad steel parts include: standard sides, doors and compressor cover
- · Galvanized steel parts include: back and bottom
- · Zinc plated CR steel parts include: leg sockets

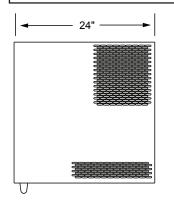


† Building conditions outside the guidelines of ASHRAE 55 and ASHRE 62.1 may need to be plumbed to a drain.

Capacities

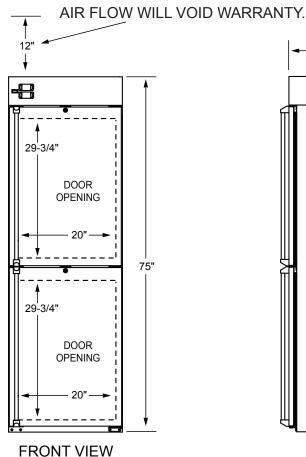
		C2TH24H
Upper	12 oz. bottles, cases	7.3
	750ml wine bottles	66
	Horizontal pull-out	40
	Combination pull-out	N/A
	12 oz. bottles, cases	N/A
Lower	750ml wine bottles	72
Ľ	750ml wine bottles (horizontal pull-out)	48

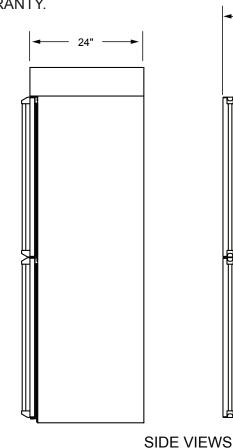
Drawings

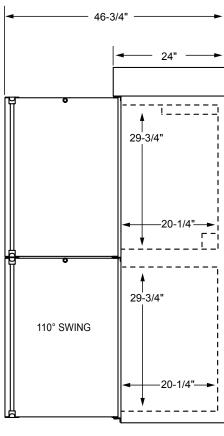


PLAN VIEW

12" OF AIR SPACE IS REQUIRED ABOVE UNIT TO ALLOW FOR AIR FLOW OUT WARNING: COMPRESSOR FAILURE DUE TO RESTRICTION OR BLOCKAGE OF







OPTIONAL LEGS AND CASTERS