





4004503
Conforms to NSF/ANSI STD 7 and UL STD 471
Certified to CSA STD C22.2 No. 120
Listed as NSF Standard 7
for open food as a display refrigerator

Standard Features

- · Self-contained
- Stainless steel interior
- · Locking doors
- LED interior lighting
- · Heated mullion to minimize condensation
- Evaporator above compressor compartment to maximize storage capacity
- Three adjustable, coated-wire shelves per door section

Project:		AIA#
Item #:_	Qty:	SIS#
Model #		0.0

Coolers Shallow Depth, One Zone, Front Serviced, Bar Profile

CS1FB

CS1FB52, CS1FB60, CS1FB72, CS1FB84



Configurable Options

Temperature:

- Beer/Food 34°F to 40°F
- White wine 50°F to 55°F
- Red wine 60°F to 65°F

Refrigeration Compartment Location:

Left or Right

Refrigeration Compartment Cover Finish:

- · Black vinyl-clad
- Unlaminated
- · Stainless steel
- · Jeweled stainless
- Laminated

Door Style & Finish (specify per door section):

- · Black vinyl-clad
- Stainless steel
- · Jeweled stainless
- Laminated
- Unlaminated
- · Glass, black vinyl-clad
- · Glass, stainless steel
- · Glass, jeweled stainless
- · Glass, laminated

Door Hinge Location (specify for each door):

· Left or Right

Door Handle:

- Signature
- Pull-tab
- Tube

Top Style:

- · No finished top
- · Stainless top

Left and Right Side Finish:

- Black vinyl-clad
- Stainless steel

Back Finish:

- · Galvanized steel
- · Stainless steel

LED Lighting Style:

- Bright white (7,000k)
- Warm white (3,500k)
- Amber (2,700k)
- Blue

Glastender, Inc. • 5400 N Michigan Rd • Saginaw, MI • 48604-9780 989.752.4275 • 800.748.0423 • Fax 989.752.4444 www.glastender.com

Specifications subject to change without notice. For current specifications please visit our website.

Approval/Notes:

Printed in USA CS1FB Rev. 08-24-23

Coolers - Shallow Depth, One Zone, Front Serviced, Bar Profile

Specifications

		CS1FB52	CS1FB60	CS1FB72	CS1FB84	
Dimensions	Length	52"	60"	72"	84"	
	Number of Sections	2	2	3	3	
	Door Opening	16"	20"	16"	20"	
Electrical	Electrical Supply	120V, 1 phase, 60 Hz, dedicated 15A circuit required				
	Full Load Amps	3.5	3.5	3.5	3.5	
	Plug Type	8 foot NEMA 5-15P grounded cord and plug which exits the back of refrigeration compartment*				
Refrigeration	Refrigerant	R290 - 125 grams, 4.41 oz., 0.28 pounds				
	Compressor	Reciprocating, 1/6 HP, 1300 BTUH, 0.11 Tons				
	Heat Rejection	1430 BTUH				
Operating Range		34°F (1°C) to 40°F (4°C)				
Plumbing		Automatic condensate evaporator; no drain connection required †				
Weight Bearing Capacity		Countertops and other accessories should not exceed 500 pounds per door				

Materials

- Stainless steel parts include: exterior sub-top, interior, front of cabinet, hinges, hinge and lock brackets, and optional legs
- Black vinyl-clad steel parts include: standard sides, doors and compressor cover



- · Galvanized steel parts include: back and bottom
- · Zinc plated CR steel parts include: leg sockets

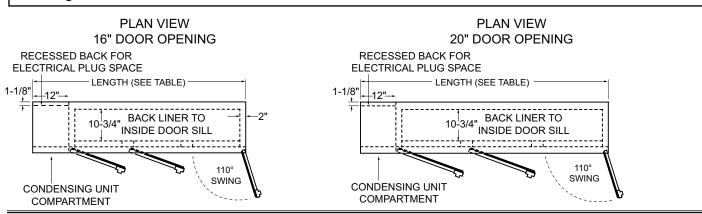
† Building conditions outside the guidelines of ASHRAE 55 and ASHRE 62.1 may need to be plumbed to a drain.

Capacities

	CS1FB52	CS1FB60	CS1FB72	CS1FB84			
12 oz. bottles, cases	8.1	10.6	12.8	16.6			
750ml wine bottles	77	102	121	162			
1/2 barrel kegs	N/A	N/A	N/A	N/A			
1/6 barrel kegs	N/A	N/A	N/A	N/A			
Capacity values below are per door/drawer section (750ml wine bottles)							
Drawers	N/A	N/A	N/A	N/A			
Upright pull-out	N/A	N/A	N/A	N/A			
Horizontal pull-out	N/A	N/A	N/A	N/A			
Combo pull-out	N/A	N/A	N/A	N/A			

Coolers - Shallow Depth, One Zone, Front Serviced, Bar Profile

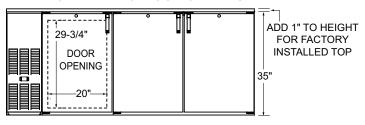
Drawings



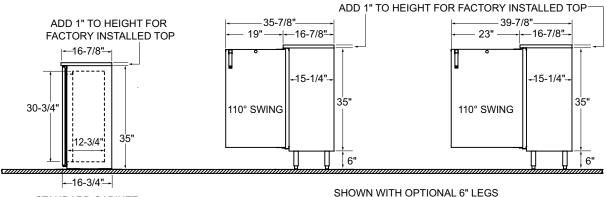
FRONT VIEW 16" DOOR OPENING

ADD 1" TO HEIGHT 29-3/4" FOR FACTORY **INSTALLED TOP** DOOR PENING 35" -16"

FRONT VIEW 20" DOOR OPENING



SIDE VIEW SIDE VIEW 16" DOOR OPENING SIDE VIEW 20" DOOR OPENING



OPTIONAL LEGS AND CASTERS





STANDARD CABINET