

A family company manufacturing in the USA

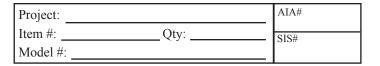
www.glastender.com











Wall-Mount <u>Hand</u> Sinks

WH-12, WHS-12, WH-14, WHS-14

Standard Features

- All stainless steel
- One-piece seamless top and backsplash featuring 1/4" radius corners
- Drawn sink bowl
- Heavy-duty, hot and cold water faucet
- WH-12 and WHS-12 include backsplash faucet mounting bracket for easy faucet removal
- · Wall-mounting bracket

Configurable Options

- Foot-operated faucet; specify option FOF-B (for WH-12 and WHS-12) or FOF-D (for WH-14 and WHS-14)
- Side splashes; specify option LS15 (left) and/or RS15 (right)
- · Without faucet; add -LF suffix to model number

Accessories

03000483 Lift-out perforated plastic wet waste strainer



FOF-B Foot-operated faucet



FOF-D Foot-operated faucet

Specifications

Drains

• 1-1/2" I.P.S. threaded drain will fit Dearborn part #8033 slipnut and part #W-573P washer

Intertek

4004503

Conforms to NSF/ANSI STD 2

Faucet

- WH-12 and WHS-12: backsplash mount on 4" centers, accepts 3/8" sink leads, hot and cold water connections required
- WH-14 and WHS-14: deck mount on 4" centers, accepts 3/8" sink leads, hot and cold water connections required
- Optional foot-operated faucet: single hole, (2) 1/2" NPT female inlets and (1) 1/2" NPT female outlet
- NSF/ANSI 61, 372 low lead compliant

Sink Bowl Dimensions

• 9-1/4" by 11-1/2" by 6" deep

Materials

- 20 gauge stainless steel parts include: all components unless otherwise noted
- 18 gauge stainless steel parts include: wall-mounting bracket

To view cleaning and care instructions, please visit: https://www.glastender.com/PDF/F-423-011_ss_clean_care.pdf

⚠WARNING: The plastic wet waste strainer accessory can expose you to chemicals including Bisphenol A (BPA), which is known to the State of California to cause birth defects or other reproductive harm. For more information, go to www.P65Warnings.ca.gov.

Warning applies to State of California only.

Glastender, Inc. • 5400 N Michigan Rd • Saginaw, MI • 48604-9780 989.752.4275 • 800.748.0423 • Fax 989.752.4444 www.glastender.com

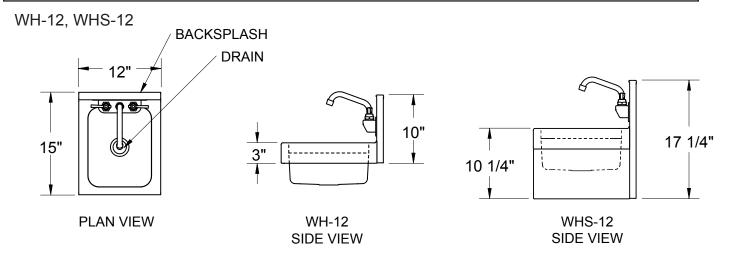
Specifications subject to change without notice. For current specifications please visit our website.

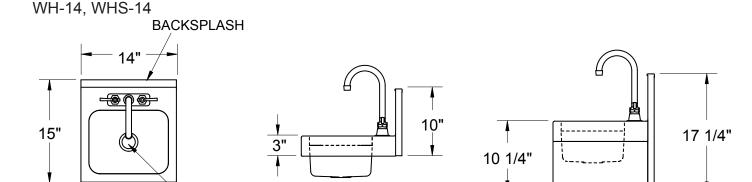
l |

Approval/Notes:

Printed in USA WH Rev. 11-09-21

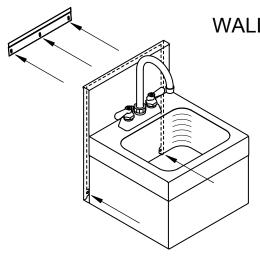
Dimensional Information





WH-14

SIDE VIEW



DRAIN

WALL MOUNTING INSTRUCTIONS

WHS-14

SIDE VIEW

- 1. Secure bracket to wall.
- 2. Hang sink on bracket.
- 3. Screw sink to wall through bracket on bottom back of sink.

PLAN VIEW