





ICEO250 ON B40

# **Features**

- 30" wide (762 mm) Modular Cuber.
- · Space-saving 20" (508 mm) tall design.
- Produces up to 361 lbs (164 kg) of ice per day.
- Harvest Assist provides consistent ice production for the life of the ice maker while reducing energy consumption and increasing capacity.
- Pure Ice® exclusively by Ice-O-Matic. Built-in antimicrobial protection for the life of the ice maker inhibits bacteria growth on ice maker surfaces. Ice-O-Matic's optional water filtration system provides protection against unpleasant tastes, odors and scale formation.
- Durable, electroless nickel plating on all evaporator plates ensures reliability.
- Longest warranty in the industry. Purchase an Ice-O-Matic water filter with your cube ice maker, replace the filter every six months, and the evaporator warranty is extended to 7 years parts and labor (available in the U.S. and Canada only).
- Constructed from corrosion-resistant stainless steel and fingerprint-proof plastic.
- Free factory-installed optional Top Air Discharge available for maximum ice production in a small space.

## **Options & Accessories**

WATER FILTERS								
Ice Machine	Man	Inline						
Model	System	System						
ICEO250	IFQ1	IOMQ (1)	IFI4C / IFI8C					
ICEO305	II QI	101-10(1)						

# Ice Maker Warranty

Every Ice-O-Matic ice maker is backed by a warranty that provides both parts and labor coverage.

- Three years Parts and Labor.
- Five years **Parts** coverage on the evaporator and compressor.
- Seven years **Parts** and **Labor** on the evaporator when you purchase an Ice-O-Matic water filter with your cube ice maker and replace the filter every six months (available in the U.S. and Canada only).

#### Ice Form



CUBE

FULL CUBE DIMENSIONS							
W x D x H (in.)	7/8 x 7/8 x 7/8						
W x D x H (mm)	22 x 22 x 22						
HALF CUBE DIMENSIONS							
W x D x H (in.)	3/8 x 7/8 x 7/8						
W x D x H (mm)	10 x 22 x 22						

## Bin Chart Kits for Combining Wider Bins with Smaller Models

	ICE STORAGE BINS											
		Model No. Capacity Width	<b>B25</b> 242 lbs (110 kg) 30 in (762 mm)	<b>B40</b> 344 lbs (156 kg) 30 in (762 mm)	<b>B42</b> 351 lbs (160 kg) 22in (559 mm)	<b>B55</b> 510 lbs (232 kg) 30 in (762 mm)	<b>B700</b> 680 lbs (308 kg) 30 in (762 mm)	<b>B1000</b> 1000 lbs (454 kg) 30 in (762 mm)	<b>B100</b> 854 lbs (388 kg) 48 in (1219 mm)	<b>B1300</b> 1320 lbs (599 kg) 48 in (1219 mm)	<b>B1325</b> 1325 lbs (601 kg) 60 in (1524 mm)	<b>B1600</b> 1660 lbs (753 kg) 60 in (1524 mm)
Kits	NITS	ICEO25O	– Kit Not Required		N/A	Kit Not Required			KBT 5	Filler Kit	N/A	
		ICE0305				Kit Not kequirea		KBI J	Required			

\*See Ice-O-Matic Price List for Adapter Kits to combine ice makers with most available ice/beverage dispensers.

















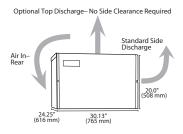
# ICEO250/0305 - CUBE ICE MAKER



#### Air Cooled

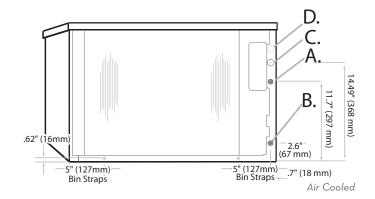
Please note: air-cooled units require 6" (152 mm) clearance for air intake and exhaust.

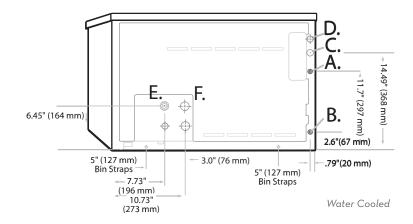
- A. Ice maker potable water in, 3/8" FPT.
- B. Ice maker water out, 3/4" FPT.
- C. Hole for electrical connections, 7/8".
- D. Electrical connection junction box.



### Water Cooled

- A. Ice maker potable water in, 3/8" FPT.
- B. Ice maker water out, 3/4" FPT.
- C. Hole for electrical connections, 7/8".
- D. Hole for electrical connections. 7/8".
- E. Condenser water in, 3/8" FPT.
- F. Condenser water out, 1/2" FPT.





# **Operating Requirements**

	MINIMUM	MAXIMUM		
		60 Hz	50Hz	
Ambient Temp. Range Air	50°F (10°C)	100°F (38°C)	110°F (43°C)	
Water Temp.	40°F (4.4°C)	100 F (38 C)	110 F (43 C)	
Water Pressure	20 PSIG (1.4 BAR)	60 PSIG (4.1 BAR)		

## **Dimensions**

ALL MODELS								
W x D x H (in.)	30.13 x 24.25 x 20							
W x D x H (mm)	765 x 616 x 510							

## **Specifications**

			duction 24hrs	<b>Water Usage</b> gallons per 100 lbs of Ice 90°F air/70°F water		kWH Used				
Model Number	Cond. Unit	70°F air/ 50°F water Ibs (kg)	90°F air/ 70°F water Ibs (kg)	Potable	Condenser	per 100 lbs of ice @ 90°F air/ 70°F water	Voltage Characteristics	Min. Circuit Ampacity	Fuse Size	Approx. BTUs per hour
ICEO25OA	Air	336 (153)	253 (115)	35.8	-	7.90	115/60/1	13.3		6,248
ICEO25OW	Water	333 (151)	275 (125)	39.0	177	6.10		10.8	15	5,855
ICEO25OT	Top Air	353 (160)	244 (111)	31.3		8.10		13.3		6,103
ICEO305A	Air	361 (164)	279 (127)	33.8		7.50	220-240/50/1	8.4	16	6,689
ICE0305W	Water	344 (155)	296 (135)	34.1	144	6.00		6.6	10	6,265

NOTES:

Number of Wires: Approx. Shipping Weight lbs (kg):

3 (including ground)

ICEO25OA 150 (68) • ICEO25OW 150 (68) • ICEO25OT 150 (68) • ICEO3O5A 150 (68) • ICEO3O5W 150 (68) R404A

11100 E. 45th Avenue • Denver, CO 80239 • Phone: 1. 866. PURE. ICE • Fax: 303. 371. 6296 • www.iceomatic.com