

High quality, innovative solutions that fulfill all your "cold-side" needs. The Manitowoc Foodservice Group is comprised of three divisions and six brand names. *The three divisions are – Manitowoc Beverage,* Manitowoc Ice, and Manitowoc Refrigeration, Within the Beverage Division are brand names Servend and Multiplex; within the Ice Division is Manitowoc Ice; and within the Refrigeration Division are Kolpak, McCall, and Harford.



MANITOWOC ICE, INC. 2110 South 26th Street, P.O. Box 1720 Manitowoc, WI 54221-1720, USA Ph: 920-682-0161 • Fax: 920-683-7589 Visit us online at www.manitowocice.com

Canifowood

©2003 Manitowoc Ice 2320 5/03

Item No. 8010273





ARCTIC PURE™ WATER FILTER **NEW OUICK DISCONNECT DESIGN**

Conditions incoming water, reduces machine cleaning frequency and service costs, maximizes equipment performance, and improves ice quality. Features include replaceable filters, and compact size. All systems carry a 3-year parts and labor warranty (excluding filter cartridge).



Remote air-cooled condenser systems improve efficiency and ice production, also conserve energy. Remote systems for Series 450. 600, 800, 1000, 1300, 1600, and 1800 ice machines consist of ice maker, bin, remote condenser, and interconnecting refrigerant lines. (Each ordered separately.)



ICE BAGGER

wide, and 13.00" deep.

Ideal for all ice bagging retailers. Convenient. time-saving, no-mess operation. Sits on bin door frame. Bracket adapts to left or right side location. Only 28.75" high, 10.25"



LARGE CAPACITY BIN

Extra large ice storage capacity bin models. Choose 48" wide, 1,320 pound storage model or 60" wide, 1,490 pound model. Stainless steel exterior, Ice machine installation requires ice deflector or special bin top opening, purchased separately.

OPTIONAL, AUTOMATIC CLEANING SYSTEM (AuCS®)

Eliminates routine maintenance. AuCS counts the number of icemaking cycles and, at a frequency you select, initiates a cleaning or sanitizing cycle...AUTOMATICALLY. Choose from 2, 4, or 12-week settings. W 12.00" x H 12.12" x D 3.43". Available for most models.



Manitowoc's exclusive Guardian system is patented technology that releases chlorine dioxide on a

controlled basis to inhibit the growth of bacteria and fungi that form slime and cause odors in the food zone of ice machines. Available for most models.

OUALITY ASSURANCE

Before crating and shipment, every Manitowoc ice cube machine is operated for a minimum of two ice-making cycles. During this testing, inspectors record the serial number, air and water temperatures, humidity, freeze times, and harvest times as part of their final inspection. Ongoing reviews of this test data assure that Manitowoc ice machines consistently meet the highest standards of quality.

WARRANTY

Cube Ice Machine

- 5-year parts and labor coverage on Q. QQ and IB-model ice machine evaporators.
- ◆ 5-year parts and 3-year labor coverage on Q, QQ and IB-model ice machine compressor.
- ◆ 3-year parts-and-labor coverage on all dispensers. storage bins, and QM ice cube machines

Flake Ice Machine

- ◆ 2-year parts-and-labor coverage on all components.
- ◆ Additional 3-year (5-year total) parts coverage on ice machine compressor.

See warranty statement for complete details.

LISTINGS...













WEB SITE

Visit us at www.manitowocice.com. The Manitowoc Ice Web Site is an informative and interactive site that is continually

updated. Navigation pathways help educate the visitor on the many facets associated with the evaluation of an ice machine and provides a pathway for communicating with the factory and its representatives.



MANUFACTURER OF THE YEAR Manitowoc Ice. Inc. received the Wisconsin Manufacturer of The Year Grand Award: winning over a field of 50 nominees. The award recognizes superiority in product innovation, customer service, and creative strategies to cope with business challenges.

Lake Michigan;

population 32,500

Man•i•to•woc (man'a-ta-wôk) home of the Great Spirit, a city in east central Wisconsin on



ICE USAGE GUIDE

Foodservice

Cocktail

Restaurant

Water Glass

Salad Bar.

Fast Food.

Lodging

Guest Ice

Cocktail

Catering

Healthcare

Patient Ice

Convenience Store

Cafeteria

Beverage.

Cold Plate..

Packaged Ice .

Restaurant

Approximate

Ice Cube Needs Per Day

...1-1/2 lbs. per person

....3 lbs. per person/seat

...4 oz. per 10 oz. glass

...30 lbs. per cubic foot

...5 lbs. per room

..1 lb. per person

..10 lbs. per patient

...6 oz. per 12 oz. drink

..1 lb. per person

..50% more

ice per day

...5 oz. per 7-10 oz. drink

8 oz. per 12-16 oz. drink

12 oz. per 18-24 oz. drink

...1-1/2 lbs. per person/seat

...3 lbs. per person/seat

SYSTEM CERTIFIED

Quality is the #1 consideration at Manitowoc, Our companywide commitment to quality makes us especially proud of our certification to ISO 9001 quality standards and our position as North America's first ISO-certified manufacturer of ice machines.

NOTES

10 oz. per 20 oz. drink 16 oz. per 32 oz. drink ...Lbs. per bag

ISO 9001 QUALITY

x bags sold

Beverage Service Drinks40% ice

per drink x number of drinks served









ICE MACHINES

Quick Reference Guide

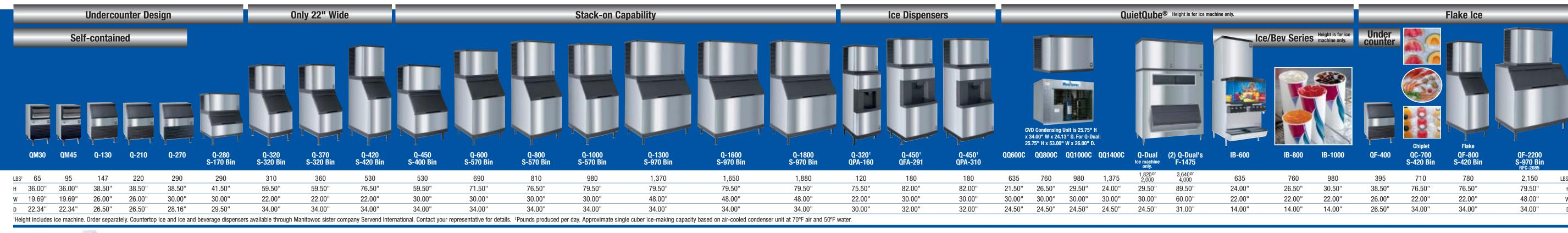


America's #1 Selling Ice Machine

Ice Cube & Flake Machines Ice Storage Bins . Ice Dispensers









CUBE SIZES

Unique "rhomboid" shaped cubes are easy to work with.

Be sure to select the size that best suits

your need for ice: "Half Dice" (3/8" x 1-1/8" x 7/8", 96 cubes per pound) or "Dice"

(7/8" x 7/8" x 7/8", 48 cubes per pound). QM30 and QM45 dice size only.



EUROPEAN STYLING

Rounded* front panel with stainless steel wrap and ABS gray accents adds durability and beauty.

PATENTED. CLEANING AND SANITIZING TECHNOLOGY

To simplify maintenance, Manitowoc ice machines have a built-in, exclusive, patented, technology that automatically cleans or sanitizes the water distribution system.

*I/B model has flat front panel.

CORROSION-FREE

Compression-molded, composite resin base enhances structural strength and is corrosion-free.

CORROSION PROTECTION

White "poly-clad" steel interior protects metal from corrosive elements. In the same environment, ice machines with poly-clad steel last longer than those without. Helps maximize return on your equipment investment.



S-MODEL BINS

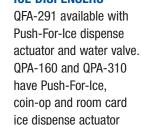
nternal scoop holder stavs above ice line, promoting easy access and better sanitation. Bin door holds open while in use via a patented hinge pin design.

PVC BASE MOLDING

Protects metal from dents and scratches when cleaning beneath bin.



ICE DISPENSERS



options.



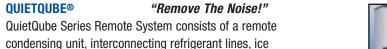


bin, countertop or floor-standing dispenser. (All ordered separately.) QuietQube ice

QUIETQUBE®

machine with CVD® condensing unit designed as a Manitowoc system and not for use with any other ice machine or remote condenser brand.

machine head section and ice storage unit whether storage



An ice machine designed specifically for beverage dispensers, Narrow. small footprint enhances cleanability; allows for improved sanitation procedures for the ice

ICE/BEVERAGE SERIES

storage area and beverage valves. Narrow 14" depth of ice machine allows dispenser to be cleaned without having to remove ice machine. Adapter required.

a soft degree of hardness



Traditional flake and new chiplet. Flake ice is small. hard bits of ice. Chiplets are larger, irregula shapes of compacted flake ice with an approximate ice size of 3/4" x 3/4" x 3/16". Undercounter flake ice machines produce a mix of irregular pieces of flake and chiplet ice with