

Project:	
----------	--

Item Number:

Quantity:

## MODULAR DROP-IN: NSF7 REFRIGERATED COLD PANS



Modular Drop-In: NSF7 Refrigerated Cold Pans

# **DESCRIPTION**

The modular drop-in NSF7 refrigerated cold pans are designed for top-mount installation.

A full-perimeter drip edge contains spills and condensation within the stainless steel countertop area of the drop-in.

High-density polyurethane foam insulation surrounds the exterior of the well to provide most efficient performance with energy savings.

A 3" (7.6 cm) recess lowers the food pan below the work surface to minimize the impact of ambient air. The deep display well is designed to accommodate standard 12" x 20" (30.4 cm x 50.8 cm) pans up to 6" (15.2 cm) deep.

Refrigeration coils surround the exterior side walls of well for maximum cooling. Refrigerant is R134A to meet federal standards.

Cold drop-ins are best used for holding periods up to four hours. For best performance, stainless steel containers are recommended.

Modular drop-in orders cannot be canceled or returned.

#### **Agency Certifications**





Due to continued product improvement, please consult www.vollrathco.com for current product specifications.

### MODELS

36456	One Pan
36429	Two Pan
36430	Three Pan
36434	Four Pan
36436	Five Pan
36438	Six Pan

#### **FEATURES**

- ☐ Top is 18-gauge stainless steel, 18-8 Type 304, with %" (9.52 mm) overhang on all sides and die stamped with full-perimeter drip edge. Molded breaker gasket fitted under drip edge.
- ☐ Flat work surface around opening.
- ☐ Seamless well is 18-gauge 18-8 stainless Type 304, 6%" (16.8 cm) deep.
- ☐ 1" (2.5 cm) integral drain is standard.
- ☐ Refrigeration coils surround exterior side walls of well.
- ☐ Inner well assembly insulated with foamed in place polyurethane foam insulation.
- ☐ Condensing unit suspended below well.
- ☐ Temperature control on compressor.
- ☐ For complete air circulation, two openings in the cabinet are required. Louver cutout size is 8" x 10" (20.3 cm x 25.4 cm).
- ☐ Exterior housing is 18-gauge galvanized steel.
- Optional perforated false bottom is nominal 1" (2.5 cm) high and constructed of 18-gauge Type 304 stainless steel. False bottom will reduce pan depth by same dimension. False bottom options:

Drop-In Model	False Bottom Model
36456	70100
36429	36913
36430	36914
36434	36915
36436	36916
36438	36917

- Unit comes with cord and plug and does not require hard wiring.
- ☐ On/Off switch is mounted on side of compressor housing.
- ☐ Positioning clips provided to center drop-in within cutout.
- One year parts and labor warranty. Additional four years on compressor.

**WARRANTY:** All models shown come with Vollrath's standard warranty against defects in materials and workmanship. For full warranty details, please refer to the Vollrath Equipment and Smallwares Catalog.

Approvals	Date



# MODULAR DROP-IN: NSF7 REFRIGERATED COLD PANS

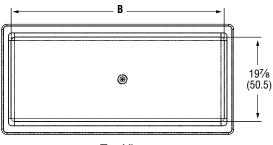
 MODELS
 36456
 One Pan
 36434
 Four Pan

 36429
 Two Pan
 36436
 Five Pan

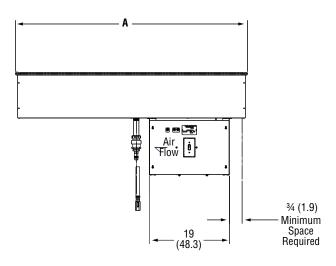
 36430
 Three Pan
 36438
 Six Pan

## **DIMENSIONS**

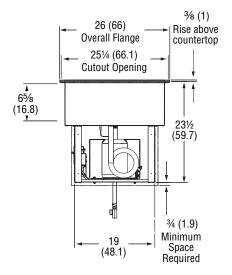
- □ NOTE: Opening cutout must have a 7/8" (2.2 cm) corner radius.
- ☐ Dimensions shown in inches (cm)



Top View



Side View



Front View

# **SPECIFICATIONS**

	(A)	(B)	Cutout					
Item	Overall Length	Display Length	Length	Width	Compressor	Voltage	Amps	Plug
36456	18 (45.7)	12 (30.5)	17¼ (43.8)	25¼ (64.1)	1/4 HP	120	3.8	5-15P
36429	29 (73.6)	24¾ (62.9)	28¼ (71.8)	25¼ (64.1)	1/4 HP	120	4.9	5-15P
36430	41½ (105.4)	37½ (95.3)	40¾ (103.5)	25¼ (64.1)	1/4 HP	120	4.9	5-15P
36434	54¾ (139.1)	501/4 (127.6)	54 (137.2)	25¼ (64.1)	1/3 HP	120	7.2	5-15P
36436	68 (172.7)	63 (160)	67¼ (170.8)	25¼ (64.1)	1/2 HP	120	11	5-20P
36438	811/4 (206.4)	75¾ (192.4)	80½ (204.5)	25¼ (64.1)	1/2 HP	120	11	5-20P

#### Receptacles







The Vollrath Company, L.L.C. 1236 North 18th Street Sheboygan, WI 53081-3201 U.S.A. Customer Service: 800.628.0830 Canada Customer Service: 800.695.8560 Main Fax: 800.752.5620 or 920.459.6573 Technical Services: 800.628.0832 Technical Services Fax: 920.459.5462