

PROJECT NAME	LOCATION		AIA#
Ітем #	QTY	Model #	SIS#

SPEC SERIES®

REACH-IN SOLID SWING DOOR FREEZERS

models STR1F-1S STA1F-1S STG1F-1S



STR1F-1S				
Exterior	Stainless steel door, front & sides.			
Interior	Stainless steel side walls, back, floor, door liner, & ceiling.			
Shelving	(1) Interior kit option included per full section, factory installed.			

STA1F-1S			
Exterior	Stainless steel door, front & sides.		
Interior	Aluminum side walls & back. Stainless steel floor & ceiling.		
Shelving	g (3) Heavy duty, chrome plated, wire shelves per section.		

STG1F-1S			
Exterior	Stainless steel door & front, with matching aluminum sides.		
Interior	Aluminum side walls & back. Stainless steel floor & ceiling.		
Shelving	(3) Heavy duty, PVC coated, wire shelves per section.		

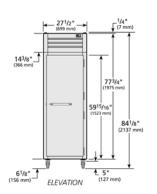
SPECIFICATIONS				
Dimensions	in.	mm.		
Length	271/2	699		
Depth	33¾	858		
Height	77¾	1975		
Electrical	U.S.	International		
Horsepower	1/3	N/A		
Amps	6.8	N/A		
Voltage	115/60/1			
NEMA	5-15P			
Cord Length	9 ft.	2.74 M.		




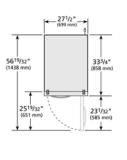
* Height does not include 61/4" (156 mm) for castors or 6" (153 mm) for optional legs. Height does not include 1/4" (7mm) for system mechanical components.

† Depth does not include 1½ for door handle.

plan view







PLAN VIEW

 $Specifications \ subject \ to \ change \ without \ notice.$ Chart dimensions are rounded up to the nearest \\'s'' (millimeters rounded up to the next whole number).



APPROVALS

AVAILABLE AT



PROJECT NAME	LOCATION		AIA#
ITEM #	QTY	MODEL #	SIS#

SPEC SERIES®

REACH-IN SOLID SWING DOOR FREEZERS

models

STR1F-1S

STA1F-1S



standard features

REFRIGERATION SYSTEM

- Factory engineered, self-contained, capillary tube system using environmentally friendly (CFC free) R404A refrigerant.
- High capacity, factory balanced refrigeration system that maintains -10°F (-23.3°C) temperatures. Ideal for both frozen foods and ice cream.
- State of the art, electronically commutated evaporator and condenser fan motors. ECM motors operate at higher peak efficiencies and move a more consistent volume of air which produces less heat, reduces energy consumption and provides greater motor reliability.
- Top mounted refrigeration system with evaporator positioned out of food zone to maximize capacity.
- Hot gas condensate for energy efficiency.
- Automatic defrost system timeinitiated, temperature-terminated. Saves energy consumption and provides shortest possible defrost
- Automatic evaporator fan motor delay during defrost cycle.

CABINET CONSTRUCTION

 Insulation - entire cabinet structure and solid door are foamed-in-place using Ecomate. A high density, polyurethane insulation that has zero ozone depletion potential (ODP) and zero global warming potential (GWP).

• 5" (127 mm) diameter plate castors - locks provided on front set.

- Lifetime guaranteed bolt style door lock standard.
- Lifetime guaranteed heavy duty all metal working door handle.
- Positive seal self-closing door with 120° stay open feature. Lifetime guaranteed external cam lift door hinges, four (4) per door section.
- Magnetic door gaskets of one piece construction, removable without tools for ease of cleaning.

LIGHTING

 LED interior lighting, safety shielded. (STR/STA models standard, STG optional)

MODEL FEATURES

- Exterior digital temperature display, available with either °F or °C.
- Evaporator epoxy coated to eliminate the potential of corrosion
- Curb mounting ready.
- NSF-7 compliant for open food product.

ELECTRICAL

 Unit completely pre-wired at factory and ready for final connection to a 115/60/1 phase, 15 amp dedicated outlet. Cord and plug set included.

OPTIONAL FEATURES/ ACCESSORIES

(upcharge & lead times may apply)

- 6" (153 mm) standard legs.
- 6" (153 mm) seismic/flanged legs.
- 6" (153 mm) stainless steel legs.
- · Additional shelves.

SHELVING KIT OPTIONS

- STR series kits factory installed at no charge. STA & STG series kits field installed, upcharge applies, lead times may apply.
- Kit #1: Nine (9) sets of #1 type tray slides and pilasters (field installed), bottom support of one (1) 18"L x 26"D (458 mm x 661 mm) pan or two (2) 14"L x 18"D (356 mm x 458 mm) pans.
- Kit #2: One (1) set half-section #2 steel rod tray slides and pilasters (field installed), rim support of one (1) 18"L x 26"D (458 mm x 661 mm)
- Kit #3: Six (6) sets of universal type tray slides and pilasters (field installed), bottom support of one (1) 18"L x 26"D (458 mm x 661 mm) pan, two (2) 14"L x 18"D (356 mm x 458 mm) pans or two (2) 12"L x 20"D (305 mm x 508 mm) pans.
- Kit #4: Three (3) chrome shelves 25"L x 27 ¾ "D (635 mm x 705 mm). Four (4) shelf supports included per shelf (field installed); adjustable on 6" (153 mm) increments. Optional wall mounted shelf support pilasters (field installed) with four (4) shelf clips per shelf available; adjustable on ½" (13 mm) increments (must order at time of cabinet order).
- Additional kit option components available individually.

WARRANTY

One year warranty on all parts and labor and an additional 4 year warranty on compressor. (U.S.A. only)

METRIC DIMENSIONS ROUNDED UP TO THE SPECIF

AREST WHOLE MILLIMETER
ICATIONS SUBJECT TO CHANGE
WITHOUT NOTICE

7	Model	Elevation	Right	Plan	3D	Back
ו	ST()1F-1S					