

WE RAISE THE BAR. WE SET THE STANDARD.

Project Item Number Quantity

SL280LH/SL280LB

Attached Lifter

Univex Corporation



SL280LH / SL280LB SILVERLINE Spiral Mixers with Attached Lifter

Models:

> SL280LH: 615Lbs (280Kg) Spiral Mixer

> SL280LB: 615Lbs (280Kg) Spiral Mixer





Features:

- Stainless steel bowl, spiral dough hook, and shaft
- Separate bowl and agitator motors
- Has two speeds and reverse function
- Control board has separate timers for 1st and 2nd speed
- Mixer is equipped with built in lifter for lifting and discharge of mixed products
- Lifter can tilt machine to the right or left (must specify when ordering)
- Difference between H and B models is the height of the lifter (one for bench top and one for hoppers)
- Safety switches protect operator from injury if bowl lid is open
- Powerful belt drive provides low vibration, low noise, and economical maintenance for years of reliable service

Dough hook: 1st speed: 95rpm 2nd speed: 190rpm Bowl Speed: 15rpm

Warranty:

• One year, on-site parts and labor



Univex Corporation www.Univexcorp.com

3 Old Rockingham Rd Salem, NH 03079 United States of America TEL: (800)258-6358 INTL TEL: (603)893-6191 FAX: (800)356-5614 INTL FAX: (603)893-1249







SILVERLINE Spiral Mixer with Attached Lifter

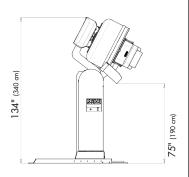
SL280LH/SL280LB

SL280LH

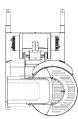


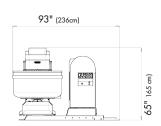




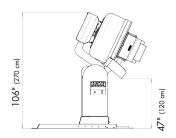


SL280LB









Electrical Information (60Hz)										
Model	Voltage	Phase	Spiral hp(kW)	Bowl hp(kW)	Lifter hp(kW)	Total hp(kW)	Spiral Amps	Bowl Amps	Lifter Amps	Total Amps
SL280LH	220	3	18 (13.2)	1 (.75)	3 (2.2)	22 (16.15)	63.5	4.48	13	68
SL280LH Optional Voltage	400	3	18 (13.2)	1 (.75)	3 (2.2)	22 (16.15)	31.75	2.24	6.5	34
SL280LB	220	3	18 (13.2)	1 (.75)	3 (2.2)	22 (16.15)	63.5	4.48	13	68
SL280LB Optional Voltage	400	3	18 (13.2)	1 (.75)	3 (2.2)	22 (16.15)	31.75	2.24	6.5	34

Transmission: Heavy duty low noise, low vibration belt drive.

Plug Info:

Bowl Guard: Swings open for full access to bowl. Guard must be closed for mixer operation.

Hard Wire With Shutoff

Controls: Control panel with manual timers. Seperate timers for high and low speed. Security key for manual use. Bowl reverse direction switch.

Shipping Information								
Model	Net Weight	Shipping Weight	Overall Dimensions					
SL280LH	4,409 lbs. (2,000Kg)	4,759 lbs. (2,159Kg)	91" (231.1cm) H x 101" (256.5cm) W x 96" (243.8cm) D					
SL280LB	3,748 lbs. (1,700Kg)	4,098 lbs. (1,859Kg)	71" (180.3cm) H x 101" (256.5cm) W x 96" (243.8cm) D					



Univex Corporation www.Univexcorp.com

3 Old Rockingham Rd Salem, NH 03079 United States of America TEL: (800)258-6358 INTL TEL: (603)893-6191 FAX: (800)356-5614 INTL FAX: (603)893-1249