BUNN°

Single Soft Heat® Brewer with Docking System

ITEM#	
PROJECT	

DATE



Features

Coffee brewers with portable servers

- Brews 10.6 to 11.4 gallons (40.1 to 43.2 liters) of perfect coffee per hour.
- Brews ½, 1, or 1½ gallon (1.9, 3.8, 5.7 liters) batches.
- Patented server heat control automatically shuts off once target temperature is reached. Can be set to 175°-190°F (79.4°-87.8°).
- Electronic grinder interface communicates to grinder on exact amount of coffee for selected brew batch size.
- Remote 1 or 2 server docking stations for additional satellite coffee serving.
- Safety-Fresh® patented brew-through lid with vapor seal and spill prevention.
- Variable batch selector knob lets you brew large batches or small servings.
- · International electrical configurations available.

Model Single SH with 1.5 gallon SH Server*

(server sold separately) Dimensions: 35.8" H x 9.3" W x 20.0" D (90.9cm H x 23.6cm W x 50.8cm D)

For current specification sheets and other information, go to www.bunn.com.

* International models may vary in appearance.

Related Products

Easy Clear® EQ-11-TL

Product No.: 30344.1001

Dimensions:

15% H x 3% W x 4% D 40.3 cm H x 9.21 cm W x 11.5 cm D



Single/Dual Filter Pack

Product No.: 20138.0000 Packed per case: 500

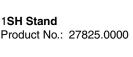
Dimensions:

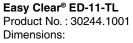
51/4" Base x 41/4" Sidewall 13.3 cm Base x 10.8 cm Sidewall



SH Server

Product No.: 27850.0001





 $14\frac{3}{16}$ " H x $5\frac{1}{16}$ " W x $5\frac{1}{16}$ " D 36.0 cm H x 12.6 cm W x 12.6 cm D



One Position Drip Tray

For use with Single/Single SH Product No.: 26830.0000



One Position Drip Tray					
For use with RWS1					
Product No.: 20213.0103					

Model	Agency Listing	International Model	Agency Listing
Single SH	UL) (NSE)	Single SH	(€ Ѿ
		Patents Annly	10/04 A2 6

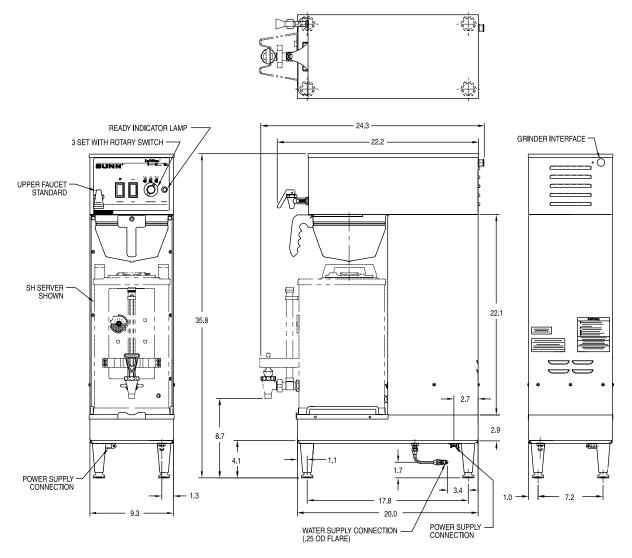
Dimensions & Specifications

Model	Product #	Volts	Amps	Tank Heater Watts	Total Watts	Capacity	Cu. Ft.	Shipping Weight A	Cord ttached
Single SH Brewer	27800.0001	120/208	18.3	3700	3800	10.6 gal./hr.	7.8	61 lbs. (27.7 kg)	No
Single SH Brewer	27800.0002	120/240	19.1	4000	4300	11.4 gal./hr.	7.9	59 lbs. (26.8 kg)	No
SH Server(1.5 gal.)	27850.0001	n/a	n/a	n/a	n/a	1½ gal.	2.4	17 lbs. (7.7 kg)	No
SH Server(1.75 gal.)	27850.0002	n/a	n/a	n/a	n/a	1¾ gal.	2.4	18 lbs. (8.2 kg)	No
SH Server*(1.5 gal.)	27850.0004	n/a	n/a	n/a	n/a	1½ gal.	2.4	18 lbs. (8.2 kg)	No
SH Server*(1.5 gal.)	27850.0008	n/a	n/a	n/a	n/a	11/2 gal.	2.4	18 lbs. (8.2 kg)	No
1SH Stand	27825.0000	120	.8	n/a	90	1 SH Server	1.2	13 lbs. (5.9 kg)	Yes
1SH Stand*	27825.0004	120	.8	n/a	90	1 SH Server	1.2	13 lbs. (5.9 kg)	Yes
2SH Stand	27875.0000	120	1.5	n/a	180	2 SH Servers	2.1	22 lbs. (10.0 kg)	Yes
2SH Stand*	27875.0003	120	1.5	n/a	180	2 SH Servers	2.1	22 lbs. (10.0 kg)	Yes

^{*}Models have black decor. Note: Soft Heat Brewers and Servers are boxed and shipped separately. **Brewing capacity:** based upon incoming water temp of 60°F (140°F rise).

Electrical: Brewer is 3-wires plus ground service rated 120/208V or 120/240V, single phase, 60Hz.

Plumbing: 20-90 psi (138-621 kPa). Machine supplied with $\frac{1}{4}$ " (6.4 mm) male fitting.



BUNN Corporation - 1400 Stevenson Drive Springfield, Illinois 62703 • 800-637-8606 • 217-529-6601 • Fax 217-529-6644 • www.bunn.com